

Cannabis Analytics and Research Specialists WSLCB License # 0003 | 14797 NE 95th St, Redmond, WA 98052 | (206) 743-8843 | info@conflabs.com Certified For: Cannabinoids | Microbiologicals | Mycotoxins | Foreign Matter | Moisture | Terpenes | Residual Solvents | Pesticides

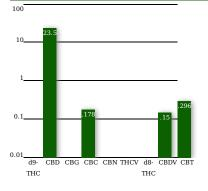
**Research and Development Certificate of Analysis** 

### Official Test Results for Laboratory Sample # 6110613

Origination: ZoneIn CBD	UBI #:	<b>Inventory #:</b> 190120	
Strain: ZoneIn Balance	License #:	<b>QA #:</b> BC1107201900015	
Type: Capsule	Harvest Date: Unknown	Result #: Unlisted	肟溪
Address: 6947 Coal Creek Pkwy SE	#199 Date of Receipt: 2019-11-07	7 Approved By: N. Mosely, CEO	過ぎ
Bellevue, WA	98059 Date of Testing: 2019-11-10	D S. Stevens, LDR	⊡r.ae
Dosage Calculation	Chemical Prof	<b>ile</b> (units in mg/g)	

	saye Ca	iculat	.1011	Cne	micai	Prome	(units ii	n mg/g)
	Net Wt	THC	CBD	THO	max	CBD	max	Bisabolo
Unit:	0.8g	Unk	17mg/unit		D ım: ND	23. raw sur	-	0.12
These	values calcu	lated by	the manufacturer.	THCA	ND	d9-THC	ND	Eudesmol
				CBDA	0.189	CBD	23.3	0.028
				CBGA	ND	CBG	ND	0.020
Ch	- 16 04 - 1	•1••		- CBC	0.178	CBN	ND	Guaiol
Sn	elf Stab	ility		THCVA	ND	THCV	ND	0.027
	Loss-On	-Drving	NE	CBDVA	NE	CBDV	0.153	0.027
		Activity:		CBT	0.296	d8-THC	ND	Terp total: 0.21
		-			Total Ca	nnabino	ids (raw	sum): 24.1

### Cannabinoid Profile (units in mg/g)



These testing results are certified by scientific examination of a single sample provided by the Producer/Processor. Confidence Analytics and its agents did not observe or participate in the sample selection process, and cannot confirm the authenticity of the sample or its representativeness of the associated lot/batch. The sample, as received, was homogenized before subsamples were drawn for specific analyses. This report is supplemental to any other reports with the same analytic sample number.

THCmax (a.k.a. Total THC) = d9-THC + (THCA\*0.877) CBDmax (a.k.a. Total CBD) = CBD + (CBD-A\*0.877) Total Cannabinoid is a raw sum of all measured cannabinoids In Traceability, Total Cannabinoid is a sum of THCmax and CBDmax Figures may differ slightly from traceability due to rounding

ND = Not Detected NE = Not Examined Unk = Unknown Analytical Methods Used Cannabinoids: HPLC-UV Microbial: Plate Counting Terpenes: HS-GC-FID Solvents: HS-GC-MS Trace Residue: UHPLC-MSMS Water Activity: HYGROMER® Page 1 of 4





**Cannabis Analytics and Research Specialists** WSLCB License # 0003 | 14797 NE 95th St, Redmond, WA 98052 | (206) 743-8843 | info@conflabs.com Certified For: Cannabinoids | Microbiologicals | Mycotoxins | Foreign Matter | Moisture | Terpenes | Residual Solvents | Pesticides **Research and Development Certificate of Analysis** 

Origination: ZoneIn CBD	UBI #:	<b>Inventory #:</b> 190120	
Strain: ZoneIn Balance	License #:	<b>QA #:</b> BC1107201900015	
Type: Capsule	Harvest Date: Unknown	Result #: Unlisted	理論》
Address: 6947 Coal Creek Pkwy SE #19	9 Date of Receipt: 2019-11-07	Approved By: N. Mosely, CEO	用利用
Bellevue, WA 9805	9 Date of Testing: 2019-11-10	S. Stevens, LDR	

### Quantitative Impurities Report

Concentrations of analytes used to determine pass/fail status of individual tests.

Official Test Results for Laboratory Sample # 6110613

\* Greater than lower limit of detection (>LLOD) and less than lower limit of quantification (<LLOQ). Applies to instances when the analyte has been detected and positively identified, but the concentration is lower than we can accurately quantify. Literally: signal to noise ratio greater than 3 and signal less than calibration. LLOD is ~0.001 ppm for most analytes, LLOQ is ~0.01 for most analytes. Number shown is lower end of calibration (LLOQ).

\*\* Greater than upper limit of quantification (>ULOQ). Applies to instances when the analyte concentration in the sample is greater than we can accurately measure without additional testing. Number shown is upper end of calibration (ULOQ).

### Findings

#### ALKANES

<u>Analyte</u>	<b>Concentration</b>	<u>Action Level</u>
Hexane	< RL	290 ppm
Cyclohexane	< RL	3900 ppm
Butane	< RL	5000 ppm
Pentane	< RL	5000 ppm
Heptane	< RL	5000 ppm
Propane	< RL	5000 ppm
*Reporting L	imit (RL) = 10 pp.	m

#### ALLOWED INGREDIENTS

#### Analvte Concentration

Ethanol < RI. \*Reporting Limit (RL) = 500 ppm

### **MYCOTOXINS**

<u>Analyte</u>	<u>Concentration</u>	<u>Action Level*</u>
Aflatoxin B1	< LLOQ	20 ppb
Aflatoxin B2	< LLOQ	20 ppb
Aflatoxin G1	< LLOQ	20 ppb
Aflatoxin G2	< LLOQ	20 ppb
Ochratoxin A	< LLOQ	20 ppb
*Action Lovo	lis Sum of Aflator	inc

rAction Level is Sum of Aflatoxins

### IMPURITIES

<u>Analytes</u>	<b>Concentration</b>	<u>Action Level</u>
Acetone	< RL	5000 ppm
Benzene	< RL	2 ppm
Chloroform	< RL	2 ppm
Dichloromethane	< RL	600 ppm
Ethyl_Acetate	< RL	5000 ppm
Isopropanol	< RL	5000 ppm
Xylene	< RL	2200 ppm
Methanol	< RL	3000 ppm
Toluene	< RL	890 ppm
*Reporting Limit	(RL) = Half Actio	n Level

### MICROBIOLOGICALS

		-
<u>Organism</u>	<u>CFU/g</u>	<u>Action Level</u>
<b>BTGN Bacteria</b>	0	10000
Yeast and Mold	NE	N/A
E. coli	0	1
Salmonella	0	1

These testing results are certified by scientific examination of a single sample provided by the Producer/Processor. Confidence Analytics and its agents did not observe or participate in the sample selection process, and cannot confirm the authenticity of the sample or its representativeness of the associated lot/batch. The sample, as received, was homogenized before subsamples were drawn for specific analyses. This report is supplemental to any other reports with the same analytic sample number.

THCmax (a.k.a. Total THC) = d9-THC + (THC-A \* 0.877) CBDmax (a.k.a. Total CBD) = CBD + (CBD-A \* 0.877)Total Cannabinoid is a raw sum of all measured cannabinoids In Traceability, Total Cannabinoid is a sum of THCmax and CBDmax Figures may differ slightly from traceability due to rounding

ND = Not Detected NE = NotExamined Unk = Unknown

Analytical Methods Used Cannabinoids: HPLC-UV Microbial: Plate Counting Terpenes: HS-GC-FID Solvents: HS-GC-MS

Trace Residue: UHPLC-MSMS Water Activity:







Cannabis Analytics and Research Specialists WSLCB License # 0003 | 14797 NE 95th St, Redmond, WA 98052 | (2006) 743-8843 | info@conflabs.com certified For: cannabinoids | Microbiologicals | Mycotoxins | Foreign Matter | Moisture | Terpenes | Residual Solvents | Pesticides

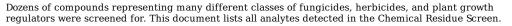
Chemical Residue Screen

### Official Test Results for Laboratory Sample # 6110613

Origination: ZoneIn CBD	<b>UBI #:</b>	Inventory #: 190120	
Strain: ZoneIn Balance	License #:	<b>QA #:</b> BC1107201900015	
Type: Capsule	Harvest Date: Unknown	Result #: Unlisted	理邎
Address: 6947 Coal Creek Pkwy SE #199	Date of Receipt: 2019-11-07	Approved By: N. Mosely, CEO	出望る
Bellevue, WA 98059	Date of Testing: 2019-11-10	S. Stevens, LDR	⊡is Ci

### **Chemical Residue Screen - Test Report**

Cannabis samples were homogenized and extracted using a custom protocol. Instrumental analysis was performed with UHPLC-MS/MS (tandem quadrupole). Target compounds were identified by matching to Certified Reference Materials. Ion-selective detection (multiple reaction monitoring, or MRM) was used to ensure that precursor and product ions of the correct masses co-eluted and were observed in ratios matching those for the reference materials.



### Findings

Analyte Name	CAS #	Amount In Sample	PASS/FAIL	WA State Action Level	Analyte Name	CAS #	Amount In Sample	PASS/FAIL	WA State Action Level
(sum) Spinosads	NA	NOT DETECTED	PASS	0.20 ppm	Dimethoate	60-51-5	NOT DETECTED	PASS	0.20 ppm
(sum) Permethrins	NA	NOT DETECTED	PASS	0.20 ppm	Ethoprophos	13194-48-4	NOT DETECTED	PASS	0.20 ppm
Abamectin B1a	71751-41-2	NOT DETECTED	PASS	0.50 ppm	Etofenprox	80844-07-1	NOT DETECTED	PASS	0.40 ppm
Acephate	30560-19-1	NOT DETECTED	PASS	0.40 ppm	Etoxazole	153233-91-1	NOT DETECTED	PASS	0.20 ppm
Acetamiprid	135410-20-7	NOT DETECTED	PASS	0.20 ppm	Fenoxycarb	72490-01-8	NOT DETECTED	PASS	0.20 ppm
Aldicarb	116-06-3	NOT DETECTED	PASS	0.40 ppm	Fenpyroximate	134098-61-6	NOT DETECTED	PASS	0.40 ppm
Azoxystrobin	131860-33-8	NOT DETECTED	PASS	0.20 ppm	Fipronil	120068-37-3	NOT DETECTED	PASS	0.40 ppm
Bifenazate	149877-41-8	NOT DETECTED	PASS	0.20 ppm	Flonicamid	158062-67-0	NOT DETECTED	PASS	1.00 ppm
Boscalid	188425-85-6	NOT DETECTED	PASS	0.40 ppm	Fludioxonil	131341-86-1	NOT DETECTED	PASS	0.40 ppm
Carbaryl	63-25-2	NOT DETECTED	PASS	0.20 ppm	Hexythiazox	78587-05-0	NOT DETECTED	PASS	1.00 ppm
Carbofuran	1563-66-2	NOT DETECTED	PASS	0.20 ppm	Imazalil	35554-44-0	NOT DETECTED	PASS	0.20 ppm
Chlorantraniliprole	500008-45-7	NOT DETECTED	PASS	0.20 ppm	Imidacloprid	138261-41-3	NOT DETECTED	PASS	0.40 ppm
Chlormequat	7003-89-6	NOT DETECTED	PASS	0.10 ppm	Kresoxim-methyl	143390-89-0	NOT DETECTED	PASS	0.40 ppm
cis-Permethrin	52645-53-1	NOT DETECTED	PASS	0.20 ppm	Malathion	121-75-5	NOT DETECTED	PASS	0.20 ppm
Clofentezine	74115-24-5	NOT DETECTED	PASS	0.20 ppm	Metalaxyl	57837-19-1	NOT DETECTED	PASS	0.20 ppm
Daminozide	1596-84-5	NOT DETECTED	PASS	1.00 ppm	Methiocarb	2032-65-7	NOT DETECTED	PASS	0.20 ppm
Diazinon	333-41-5	NOT DETECTED	PASS	0.20 ppm	Methomyl	16752-77-5	NOT DETECTED	PASS	0.40 ppm
Dichlorvos	62-73-7	NOT DETECTED	PASS	0.10 ppm	Myclobutanil	88671-89-0	NOT DETECTED	PASS	0.20 ppm

\* Greater than lower limit of detection (>LLOD) and less than lower limit of quantification (<LLOQ). Applies to instances when the analyte has been detected and positively identified, but the concentration is lower than we can accurately quantify. Specifically: signal to noise ratio greater than 3 and signal less than calibration. LLOD is ~0.001 ppm for most analytes, LLOQ is ~0.01 for most analytes. Number shown is lower end of calibration (LLOQ).

\*\* Greater than upper limit of quantification (>ULOQ). Applies to instances when the analyte concentration in the sample is greater than we can accurately measure without additional testing. Number shown is upper end of calibration (ULOQ).

These testing results are certified by scientific examination of a single sample provided by the Producer/Processor. Confidence Analytics and its agents did not observe or participate in the sample selection process, and cannot confirm the authenticity of the sample or its representativeness of the associated lot/batch. The sample, as received, was homogenized before subsamples were drawn for specific analyses. This report is supplemental to any other reports with the same analytic sample number.

THCmax (a.k.a. Total THC) = d9-THC + (THC-A \* 0.877) CBDmax (a.k.a. Total CBD) = CBD + (CBD-A \* 0.877) Total Cannabinoid is a raw sum of all measured cannabinoids In Traceability, Total Cannabinoid is a sum of THCmax and CBDmax Figures may differ slightly from traceability due to rounding

ND = Not Detected NE = Not Examined Unk = Unknown Analytical Methods Used Cannabinoids: HPLC-UV Microbial: Plate Counting Terpenes: HS-GC-FID Solvents: HS-GC-MS Trace Residue: UHPLC-MSMS Water Activity: HYGROMER® Page 3 of 4



PESTICI

CONFIDE



Cannabis Analytics and Research Specialists WSLCB License # 0003 | 14797 NE 95th St, Redmond, WA 98052 | (2006) 743-8843 | info@conflabs.com certified For: cannabinoids | Microbiologicals | Mycotoxins | Foreign Matter | Moisture | Terpenes | Residual Solvents | Pesticides

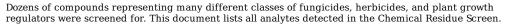
Chemical Residue Screen

### Official Test Results for Laboratory Sample # 6110613

Origination: ZoneIn CBD	<b>UBI #:</b>	<b>Inventory #:</b> 190120	
Strain: ZoneIn Balance	License #:	<b>QA #:</b> BC1107201900015	
Type: Capsule	Harvest Date: Unknown	Result #: Unlisted	理邎
Address: 6947 Coal Creek Pkwy SE #199	Date of Receipt: 2019-11-07	Approved By: N. Mosely, CEO	HŰ
Bellevue, WA 98059	Date of Testing: 2019-11-10	S. Stevens, LDR	⊡i si≊

### **Chemical Residue Screen - Test Report**

Cannabis samples were homogenized and extracted using a custom protocol. Instrumental analysis was performed with UHPLC-MS/MS (tandem quadrupole). Target compounds were identified by matching to Certified Reference Materials. Ion-selective detection (multiple reaction monitoring, or MRM) was used to ensure that precursor and product ions of the correct masses co-eluted and were observed in ratios matching those for the reference materials.



### Findings

Analyte Name	CAS #	Amount In Sample	PASS/FAIL	WA State Action Level	Analyte Name	CAS #	Amount In Sample	PASS/FAIL	WA State Action Level
Naled	300-76-5	NOT DETECTED	PASS	0.50 ppm	trans-Permethrin	52645-53-2	NOT DETECTED	PASS	0.20 ppm
Oxamyl	23135-22-0	NOT DETECTED	PASS	1.00 ppm	Trifloxystrobin	141517-21-7	NOT DETECTED	PASS	0.20 ppm
Paclobutrazol	76738-62-0	NOT DETECTED	PASS	0.40 ppm	Uniconazole	83657-22-1	NOT DETECTED	PASS	0.10 ppm
Phosemet (Imidan)	732-11-6	NOT DETECTED	PASS	0.20 ppm					
Piperonyl Butoxide	51-03-6	NOT DETECTED	PASS	2.00 ppm					
Prallethrin	23031-36-9	NOT DETECTED	PASS	0.20 ppm					
Propiconazole	60207-90-1	NOT DETECTED	PASS	0.40 ppm					
Propoxur	114-26-1	NOT DETECTED	PASS	0.20 ppm					
Pyrethrin I	8003-34-7	NOT DETECTED	PASS	1.00 ppm					
Pyridaben	96489-71-3	NOT DETECTED	PASS	0.20 ppm					
Spinosad A	168316-95-8	NOT DETECTED	PASS	0.20 ppm					
Spinosad D	168316-95-9	NOT DETECTED	PASS	0.20 ppm					
Spiromesifen	283594-90-1	NOT DETECTED	PASS	0.20 ppm					
Spirotetramat	203313-25-1	NOT DETECTED	PASS	0.20 ppm					
Spiroxamine	118134-30-8	NOT DETECTED	PASS	0.40 ppm					
Tebuconazole	80443-41-0	NOT DETECTED	PASS	0.40 ppm					
Thiacloprid	111988-49-9	NOT DETECTED	PASS	0.20 ppm					
Thiamethoxam	153719-23-4	NOT DETECTED	PASS	0.20 ppm					

\* Greater than lower limit of detection (>LLOD) and less than lower limit of quantification (<LLOQ). Applies to instances when the analyte has been detected and positively identified, but the concentration is lower than we can accurately quantify. Specifically: signal to noise ratio greater than 3 and signal less than calibration. LLOD is ~0.001 ppm for most analytes, LLOQ is ~0.01 for most analytes. Number shown is lower end of calibration (LLOQ).

\*\* Greater than upper limit of quantification (>ULOQ). Applies to instances when the analyte concentration in the sample is greater than we can accurately measure without additional testing. Number shown is upper end of calibration (ULOQ).

These testing results are certified by scientific examination of a single sample provided by the Producer/Processor. Confidence Analytics and its agents did not observe or participate in the sample selection process, and cannot confirm the authenticity of the sample or its representativeness of the associated lot/batch. The sample, as received, was homogenized before subsamples were drawn for specific analyses. This report is supplemental to any other reports with the same analytic sample number.

THCmax (a.k.a. Total THC) = d9-THC + (THCA\*0.877) CBDmax (a.k.a. Total CBD) = CBD + (CBD-4\*0.877) Total Cannabinoid is a raw sum of all measured cannabinoids In Traceability, Total Cannabinoid is a sum of THCmax and CBDmax Figures may differ slightly from traceability due to rounding

ND = Not Detected NE = Not Examined Unk = Unknown Analytical Methods Used Cannabinoids: HPLC-UV Microbial: Plate Counting Terpenes: HS-GC-FID Solvents: HS-GC-MS Trace Residue: UHPLC-MSMS Water Activity: HYGROMER® Page 4 of 4



PESTICI

CONFIDE

### 191113-007 page 1 of 1

### Medicine Creek Analytics Certificate of Analysis

### 3700 Pacific HWY E, Ste 400, Fife, WA 98424 WA State I502 Certification 0018 | ISO 17025 91428 | Accreditation #91428

Sample 6110613



#COC/INVOICE: 171-20

Licensee License 0003 Address 14797 NE 95th St, Redmond, WA, 98052	Name Confidence Analytics
	· · · · · · · · · · · · · · · · · · ·
Sampled - Received Nov 13, 2019	Reported Nov 22, 2019

Analyses executed **MET** 

## MET - Heavy Metals Detection Analysis

Analyzed Nov 22, 2	019   Instrumer	nt ICP-MS							
Analyte	LOD ug/5g	LOQ ug/5g	Result ug/5g	WRL ug/5g	Analyte	LOD ug/5g	LOQ ug/5g	Result ug/5g	WRL ug/5g
Arsenic (As)	0.02	0.06	ND	10	Cadmium (Cd)	0.01	0.04	ND	4.1
Lead (Pb)	0.01	0.02	ND	6	Mercury (Hg)	0.02	0.07	ND	2

NR Not Reported ND Not Detected <LOD Below Lod NT Not Tested LOD Limit of Detection LOQ Limit of Quantification DET Detected below quantitation limit CFU/g Colony Forming Units per 1 gram TNTC Too Numerous to Count mg/g Milligrams per gram ppm Parts per million WRL Washington Regulatory Limit





Scan the QR code to verify authenticity.

uthorized Signature

Kyle Shelton Fri, 22 Nov 2019 12:57:51 -0800



Medicine Creek Analytics | 3700 Pacific HWY E, Ste 400, Fife, WA 98424 | 253.382.6900 | WA State I502 Certification 0018 | ISO 17025 91428 \*This report shall not be reproduced except in full, without the written approval of the lab. This report is for informational purposes only and should not be used to diagnose, treat or prevent any disease. Results are only for samples and batches indicated. Measurement uncertainties available upon request. Reporting limits available upon request. Results are valid for 6 months from date reported, unless otherwise indicated.