

Cannabis Analytics and Research Specialists

WSLCB License # 0003 | 14797 NE 95th St, Redmond, WA 98052 | (206) 743-8843 | info@conflabs.com Certified For: Cannabinoids | Microbiologicals | Mycotoxins | Foreign Matter | Moisture | Terpenes | Residual Solvents | Pesticides

Research and Development Certificate of Analysis

Official Test Results for Laboratory Sample # 6111771

Origination: ZoneIn CBD UBI #: Inventory #: 190100

Strain: Balance Capsules License #: OA #: 20191120MLV0010

Type: Capsule Harvest Date: Unknown Result #: Unlisted

Address: 6947 Coal Creek Pkwy SE #199 Date of Receipt: 2019-11-20 Approved By: N. Mosely, CEO

Bellevue, WA 98059 Date of Testing: 2019-11-22



S. Stevens, LDR

Dosage Calculation

	Net Wt	THC	CBD	
Unit:	0.7g	Unk	18mg/unit	

These values calculated by the manufacturer.

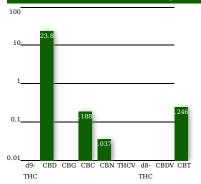
Shelf Stability

Loss-On-Drying NE Water Activity: 0.3816

Chemical Profile (units in mg/g)

THC max		CBD max		Bisabolo			
ND raw sum: ND		23.8 raw sum: 23.8		0.12			
THCA	ND	d9-THC ND		Guaiol			
CBDA	0.147	CBD	23.7	0.028			
CBGA	ND	CBG	ND	0.020			
CBC	0.188	CBN	0.037	Eudesmol			
THCVA	ND	THCV	ND	0.027			
CBDVA	NE	CBDV	ND	0.027			
CBT	0.246	d8-THC	ND	Terp total: 0.19			
Total Cannabinoids (raw sum): 24.3							

Cannabinoid Profile (units in mg/g)



These testing results are certified by scientific examination of a single sample provided by the Producer/Processor. Confidence Analytics and its agents did not observe or participate in the sample selection process, and cannot confirm the authenticity of the sample or its representativeness of the associated lot/batch. The sample, as received, was homogenized before subsamples were drawn for specific analyses. This report is supplemental to any other reports with the same analytic sample number.

THCmax (a.k.a. Total THC) = d9-THC + (THCA* * 0.877)
CBDmax (a.k.a. Total CBD) = CBD + (CBDA * 0.877)
Total Cannabinoid is a raw sum of all measured cannabinoids
In Taceability, Total Cannabinoid is a sum of THCmax and CBDmax
Figures may differ slightly from traceability due to rounding

ND = Not Detected NE = Not Examined Unk = Unknown Analytical Methods Used Cannabinoids: HPLC-UV Microbial: Plate Counting Terpenes: HS-GC-FID Solvents: HS-GC-MS Trace Residue: UHPLC-MSMS Water Activity: HYGROMER® Page 1 of 3







Cannabis Analytics and Research Specialists

WSLCB License # 0003 | 14797 NE 95th St, Redmond, WA 98052 | (206) 743-8843 | info@conflabs.com Certified For: Cannabinoids | Microbiologicals | Mycotoxins | Foreign Matter | Moisture | Terpenes | Residual Solvents | Pesticides

Chemical Residue Screen

Official Test Results for Laboratory Sample # 6111771

UBI#: Origination: ZoneIn CBD Inventory #: 190100

Strain: Balance Capsules License #: **QA #:** 20191120MLV0010

Type: Capsule Harvest Date: Unknown Result #: Unlisted

Address: 6947 Coal Creek Pkwy SE #199 Date of Receipt: 2019-11-20 Approved By: N. Mosely, CEO

Bellevue, WA 98059 Date of Testing: 2019-11-22 S. Stevens, LDR



<u>Chemical Residue Screen - Test Report</u>

Cannabis samples were homogenized and extracted using a custom protocol. Instrumental analysis was performed with UHPLC-MS/MS (tandem quadrupole). Target compounds were identified by matching to Certified Reference Materials. Ion-selective detection (multiple reaction monitoring, or MRM) was used to ensure that precursor and product ions of the correct masses co-eluted and were observed in ratios matching

those for the reference materials.

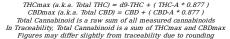
Dozens of compounds representing many different classes of fungicides, herbicides, and plant growth regulators were screened for. This is a "Condensed Certificate". On Condensed Certificates, the WA state action levels are treated as the Minimum Reporting Limits (MRL). For access to an "Extended Certificate" listing detections below the action levels, contact the Producer.

Findings

Analyte Name	CAS #	Amount In Sample	DA CC/EATI	WA State Action Level	Analyte Name	CAS#	Amount In Sample	DACC/EATI	WA State Action Level
(sum) Spinosads	NA	Less Than MRL	PASS	0.20 ppm	Diazinon	333-41-5	Less Than MRL	<i>PASS</i>	0.20 ppm
(sum) Permethrins	NA	Less Than MRL	PASS	0.20 ppm	Dichlorvos	62-73-7	Less Than MRL	PASS	0.10 ppm
Carbofuran	1563-66-2	Less Than MRL	PASS	0.20 ppm	Dimethoate	60-51-5	Less Than MRL	PASS	0.20 ppm
Abamectin B1a	71751-41-2	Less Than MRL	PASS	0.50 ppm	Ethoprophos	13194-48-4	Less Than MRL	PASS	0.20 ppm
Acephate	30560-19-1	Less Than MRL	PASS	0.40 ppm	Etofenprox	80844-07-1	Less Than MRL	PASS	0.40 ppm
Acetamiprid	135410-20-7	Less Than MRL	PASS	0.20 ppm	Etoxazole	153233-91-1	Less Than MRL	PASS	0.20 ppm
Aldicarb	116-06-3	Less Than MRL	PASS	0.40 ppm	Fenoxycarb	72490-01-8	Less Than MRL	PASS	0.20 ppm
Azoxystrobin	131860-33-8	Less Than MRL	PASS	0.20 ppm	Fenpyroximate	134098-61-6	Less Than MRL	PASS	0.40 ppm
Bifenazate	149877-41-8	Less Than MRL	PASS	0.20 ppm	Fipronil	120068-37-3	Less Than MRL	PASS	0.40 ppm
Bifenthrin	82657-04-3	Less Than MRL	PASS	0.20 ppm	Flonicamid	158062-67-0	Less Than MRL	PASS	1.00 ppm
Boscalid	188425-85-6	Less Than MRL	PASS	0.40 ppm	Fludioxonil	131341-86-1	Less Than MRL	PASS	0.40 ppm
Carbaryl	63-25-2	Less Than MRL	PASS	0.20 ppm	Hexythiazox	78587-05-0	Less Than MRL	PASS	1.00 ppm
Chlorantraniliprole	500008-45-7	Less Than MRL	PASS	0.20 ppm	Imazalil	35554-44-0	Less Than MRL	PASS	0.20 ppm
Chlormequat	7003-89-6	Less Than MRL	PASS	0.10 ppm	Imidacloprid	138261-41-3	Less Than MRL	PASS	0.40 ppm
Chlorpyrifos	2921-88-2	Less Than MRL	PASS	0.20 ppm	Kresoxim-methy	1 143390-89-0	Less Than MRL	PASS	0.40 ppm
cis-Permethrin	52645-53-1	Less Than MRL	PASS	0.20 ppm	Malathion	121-75-5	Less Than MRL	PASS	0.20 ppm
Clofentezine	74115-24-5	Less Than MRL	PASS	0.20 ppm	Metalaxyl	57837-19-1	Less Than MRL	PASS	0.20 ppm
Daminozide	1596-84-5	Less Than MRL	PASS	1.00 ppm	Methiocarb	2032-65-7	Less Than MRL	PASS	0.20 ppm

^{*} Greater than lower limit of detection (>LLOD) and less than lower limit of quantification (<LLOQ). Applies to instances when the analyte has been detected and positively identified, but the concentration is lower than we can accurately quantify. Specifically: signal to noise ratio greater than 3 and signal less than calibration. LLOD is ~0.001 ppm for most analytes, LLOQ is ~0.01 for most analytes. Number shown is lower end of calibration (LLOQ).

These testing results are certified by scientific examination of a single sample provided by the Producer/Processor. Confidence Analytics and its agents did not observe or participate in the sample selection process, and cannot confirm the authenticity of the sample or its representativeness of the associated lot/batch. The sample, as received, was homogenized before subsamples were drawn for specific analyses. This report is supplemental to any other reports with the same analytic sample number.



ND = Not Detected NF = NotExamined Unk = Unknown

Analytical Methods Used Cannabinoids: HPLC-UV Microbial: Plate Counting Terpenes: HS-GC-FID Solvents: HS-GC-MS

Trace Residue: UHPLC MSMS Water Activity. HYGROMER® Page 2 of 3





^{**} Greater than upper limit of quantification (>ULOQ). Applies to instances when the analyte concentration in the sample is greater than we can accurately measure without additional testing. Number shown is upper end of calibration (ULOQ).



Cannabis Analytics and Research Specialists

WSLCB License # 0003 | 14797 NE 95th St, Redmond, WA 98052 | (206) 743-8843 | info@conflabs.com Certified For: Cannabinoids | Microbiologicals | Mycotoxins | Foreign Matter | Moisture | Terpenes | Residual Solvents | Pesticides

Chemical Residue Screen

Official Test Results for Laboratory Sample # 6111771

UBI#: Origination: ZoneIn CBD Inventory #: 190100

QA #: 20191120MLV0010 Strain: Balance Capsules License #:

Type: Capsule Harvest Date: Unknown Result #: Unlisted

Address: 6947 Coal Creek Pkwy SE #199 Date of Receipt: 2019-11-20 Approved By: N. Mosely, CEO

Bellevue, WA 98059 Date of Testing: 2019-11-22 S. Stevens, LDR



Chemical Residue Screen - Test Report

Cannabis samples were homogenized and extracted using a custom protocol. Instrumental analysis was performed with UHPLC-MS/MS (tandem quadrupole). Target compounds were identified by matching to Certified Reference Materials. Ion-selective detection (multiple reaction monitoring, or MRM) was used to ensure that precursor and product ions of the correct masses co-eluted and were observed in ratios matching

those for the reference materials.

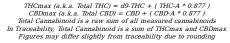
Dozens of compounds representing many different classes of fungicides, herbicides, and plant growth regulators were screened for. This is a "Condensed Certificate". On Condensed Certificates, the WA state action levels are treated as the Minimum Reporting Limits (MRL). For access to an "Extended Certificate" listing detections below the action levels, contact the Producer.

Findings

Analyte Name	CAS#	Amount In Sample	PASS/FAIL	WA State Action Level
Methomyl	16752-77-5	Less Than MRL	PASS	0.40 ppm
Myclobutanil	88671-89-0	Less Than MRL	PASS	0.20 ppm
Naled	300-76-5	Less Than MRL	PASS	0.50 ppm
Oxamyl	23135-22-0	Less Than MRL	PASS	1.00 ppm
Paclobutrazol	76738-62-0	Less Than MRL	PASS	0.40 ppm
Phosemet (Imidan)	732-11-6	Less Than MRL	PASS	0.20 ppm
Piperonyl Butoxide	51-03-6	Less Than MRL	PASS	2.00 ppm
Prallethrin	23031-36-9	Less Than MRL	PASS	0.20 ppm
Propiconazole	60207-90-1	Less Than MRL	PASS	0.40 ppm
Propoxur	114-26-1	Less Than MRL	PASS	0.20 ppm
Pyrethrin I	8003-34-7	Less Than MRL	PASS	1.00 ppm
Pyridaben	96489-71-3	Less Than MRL	PASS	0.20 ppm
Spinosad A	168316-95-8	Less Than MRL	PASS	0.20 ppm
Spinosad D	168316-95-9	Less Than MRL	PASS	0.20 ppm
Spiromesifen	283594-90-1	Less Than MRL	PASS	0.20 ppm
Spirotetramat	203313-25-1	Less Than MRL	PASS	0.20 ppm
Spiroxamine	118134-30-8	Less Than MRL	PASS	0.40 ppm
Tebuconazole	80443-41-0	Less Than MRL	PASS	0.40 ppm

Analyte Name	CAS#	Amount In Sample	PASS/FAIL	WA State Action Level
Thiacloprid	111988-49-9	Less Than MRL	PASS	0.20 ppm
Thiamethoxam	153719-23-4	Less Than MRL	PASS	0.20 ppm
trans-Permethrin	52645-53-2	Less Than MRL	PASS	0.20 ppm
Trifloxystrobin	141517-21-7	Less Than MRL	PASS	0.20 ppm
Uniconazole	83657-22-1	Less Than MRL	PASS	0.10 ppm

These testing results are certified by scientific examination of a single sample provided by the Producer/Processor. Confidence Analytics and its agents did not observe or participate in the sample selection process, and cannot confirm the authenticity of the sample or its representativeness of the associated lot/batch. The sample, as received, was homogenized before subsamples were drawn for specific analyses. This report is supplemental to any other reports with the same analytic sample number.



ND = Not DetectedNE = NotExamined Unk = Unknown

Analytical Methods Used Cannabinoids: HPLC-UV Microbial: Plate Counting Terpenes: HS-GC-FID Solvents: HS-GC-MS

Trace Residue: UHPLC-MSMS Water Activity: HYGROMER® Page 3 of 3





^{*} Greater than lower limit of detection (>LLOD) and less than lower limit of quantification (<LLOQ). Applies to instances when the analyte has been detected and positively identified, but the concentration is lower than we can accurately quantify. Specifically: signal to noise ratio greater than 3 and signal less than calibration. LLOD is ~0.001 ppm for most analytes, LLOQ is ~0.01 for most analytes. Number shown is lower end of calibration (LLOQ).

^{**} Greater than upper limit of quantification (>ULOQ). Applies to instances when the analyte concentration in the sample is greater than we can accurately measure without additional testing. Number shown is upper end of calibration (ULOO).



DRAGON ANALYTICAL LABORATORY

627 DURELL ROAD SE, STE B105, TUMWATER, WA 98501 (360)866-0543 Hazardous Waste, Microbiology, NPDES, Potable and Non-potable Water Mobile Environmental Laboratory



Confidence Analytics info@conflabs.com

DAL Project No.: 191122-02

Project Name: n/a Project No.: n/a P.O. No.: n/a

Date Received: 11/22/2019

Report Date: 12/2/2019

Data Reviewed by:

Preparation Method: DAL 502-3000 Analytical Method: DAL 502-3010

Date Prepared: 11/25/2019 Date Analyzed: 11/26/2019

Analyst: TM

Units: μg/5 grams

Matrix: Cannabis Reporting Limits: Standard

Instrument ID: Agilent 7500 Lab Data File: 19K26o00

TOTAL METALS ANALYTICAL RESULTS

Analyte	CAS No.	MRL	Method Blank	LCS (% recovery)	6111771
Arsenic (As)	7440-38-2	1.25	nd	99.8%	nd
Cadmium (Cd)	7440-43-9	1.25	nd	99.8%	nd
Lead (Pb)	7439-92-1	1.25	nd	102%	nd
Mercury (Hg)	7439-97-6	1.25	nd	98.8%	nd
Dilution Factor			100		500

WSLCB-Laboratory Certification No.: 0013

"nd" indicates the analyte was not detected at or above the listed Method Reporting Limit.

Comments and Explanations: None.

 μ g/5 grams = μ g/kg (ppb) ÷ 200

Comments and Explanations: None.